## Dismantling a Jr. Emperor Clip

## An article by: Amos

A.K.A "WoodenInk"



This tutorial was downloaded from


http://www.penturners.org

The International Association of Penturners

## **Dismantling A Jr Emperor Clip**

I am trying for a closed end Jnr. Emperor with invisible clip, here is how I pulled the clip apart.






The clip as is.



The three step hole so I could punch out the cap.



The clip in the hole use a thin rod and punch out.



The end cap out




Now a small gap appears on the clip.



Another jig close to the end of the block a 12.5 mil hole place clip in it.



You can see small brass ring within the silver ring



I used the end of a 5/16 drill bit and a block of wood to punch out the brass bit



All apart



All apart



All apart



All apart close up



All apart close up



Just to get this!!!



And this!!

I use this principle on all my invisible clips.

Amos (Woodenink)